
FALPER ID PORTFOLIO 2023

MA design Foster + Partners






falper.

Identity and prestige. Join the Falper "Club"

See how much beauty, identity, and prestige can be showcased, even within a single space. Becoming a Falper dealer means becoming brand ambassadors in the target market. Join our 'club': our dealers can rely on a sophisticated image and established know-how that elevates their positioning with their customers.









Innovative aesthetic code: the total look of the "Living Bathroom"

The aesthetic code of Falper products represents a valuable tool for our dealers, a distinctive advantage compared to competing entities. Our retailers are at the heart of the request management system for customers and architects. In addition to furniture and furnishings, the Falper catalog includes a wide range of accessories to provide a comprehensive, innovative, and cohesive range for the bathroom environment.





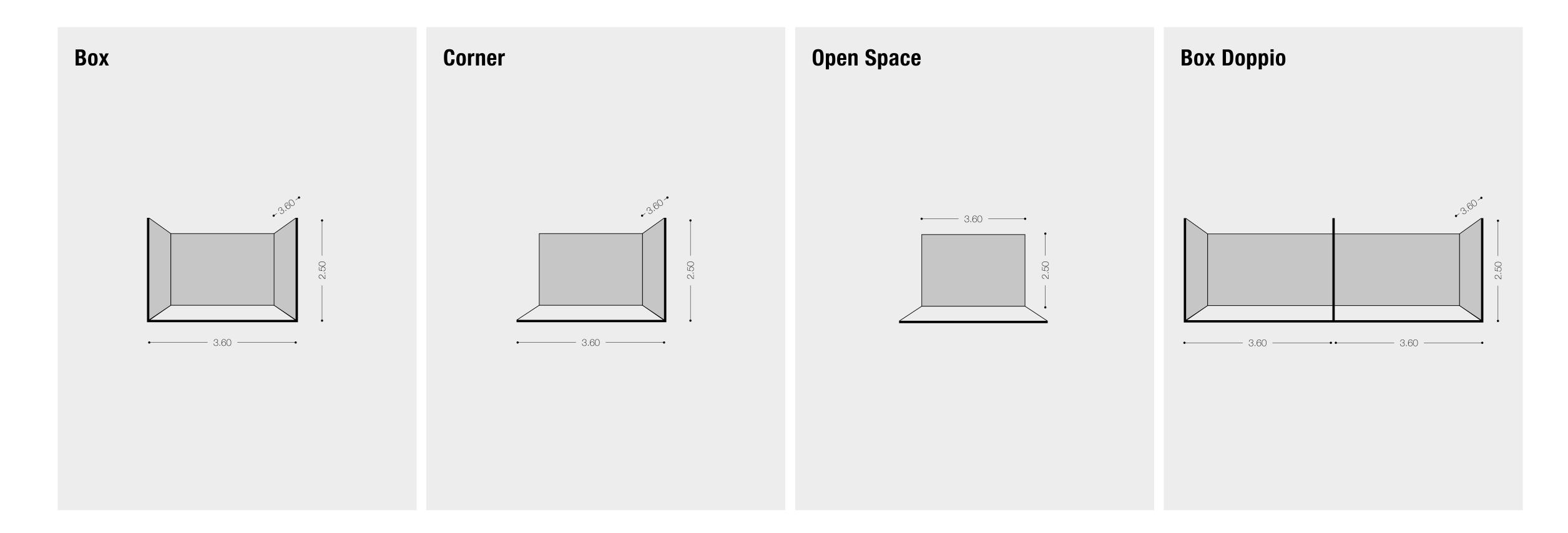


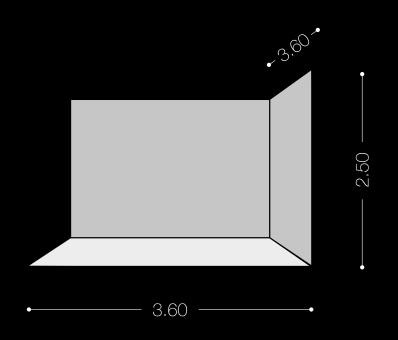
FALPER ID

Four different types that adapt to your space

Height: ideal 2.50, minimum 2.30, maximum 3.00 / Length and Depth: ideal 3.60, minimum 3.40, maximum 4.00


The represented ID boxes can be created as long as the specified dimensions are adhered to. In the case of dimensions larger than those indicated, please request a custom project. However, it will not be possible to create ID spaces below the minimum dimensions specified.







#C200 #C201 #C202 #C203 #C204 #C205 #C206 #C207 #C208


MA wall design Foster + Partners




Falper Retail Design - ID Manual - MA Collection 2023










#C203


Falper Retail Design - ID Manual - MA Collection 2023




#C204

Falper Retail Design - ID Manual - MA Collection 2023

11










MA island

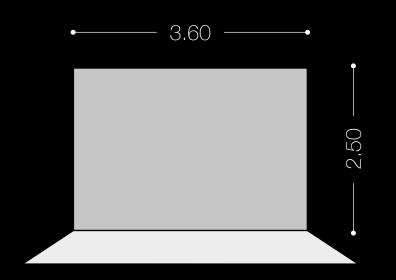
design Foster + Partners



Falper Retail Design - ID Manual - MA Collection 2023







#S200

#S201

#S202


#S203

#S200





Falper Retail Design - ID Manual - MA Collection 2023


#S201



Falper Retail Design - ID Manual - MA Collection 2023







SETTING UP GUIDELINES


Finishes

White - White emulsion paint RAL 9003



Suggested finishes: HD SURFACE - Perfect Combination, White 01 KERAKOLL - Wallpaper, KK1 Color Collection OIKOS PAINT – Supermatt

Cement - Resin, plaster, or cement-effect painting



Suggested finishes:
HD SURFACE - Cement Wabi, Grey 112
KERAKOLL - Wallcrete, KK8 Color Collection
OIKOS PAINT - Textured Concrete, Industrial Texture, color CE 1002
CANDIS - Forma, colore Iron Grey 390

Boiserie - Covering in heat-treated Acacia wood



Custom-made and supplied by Falper.

To be installed according to the design specifications.

We would be delighted to meet you in person for a successful collaboration.

Info:

marketing@falper.it

falper.